

## MONTHLY MEMBERSHIP PROGRESS REPORT

## District A 15

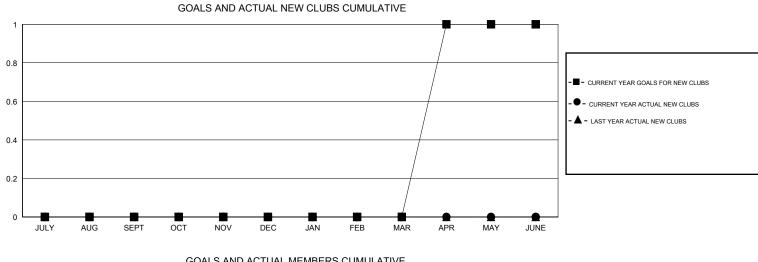
Results as of: 10/31/2016

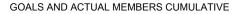
 $\mathsf{GMT} \: \mathsf{CA} \: 2$ 

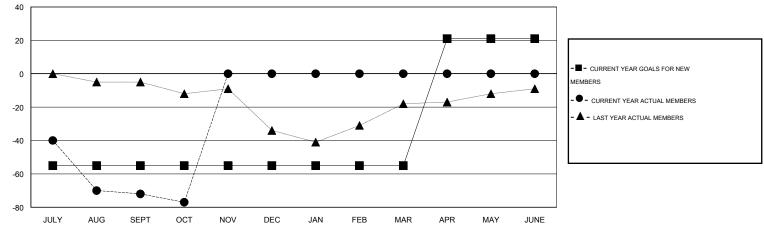
## GMT: CHRIS LEWIS

## LOCATION ONTARIO

		Clubs			Members					
	RESU	LTS FOR 2016-2017			RESULTS FOR 2016-2017					
QUARTER	NEW CLUB GOAL	NEW CLUBS	DROPPED CLUBS	NET GAIN/LOSS	QUARTER	NEW MEMBER GOAL	CHARTER AND NEW MEMBERS ADDED	DROPPED MEMBERS	NET GAIN/LOSS	
JULY/AUG/SEPT	0	0	0	0	JULY/AUG/SEPT	-55	24	96	-72	
OCT/NOV/DEC	0	0	0	0	OCT/NOV/DEC	0	6	11	-5	
JAN/FEB/MAR	0	0	0	0	JAN/FEB/MAR	0	0	0	0	
APR/MAY/JUNE	1	0	0	0	APR/MAY/JUNE	76	0	0	0	







DROPPED CLUBS: 0		15 CLUBS OF 58 ADDED 1 OR MORE	GENDER DISTRIBUTION		
		NEW MEMBERS	MALE	1,105 (74.97%)	
DROPPED MEMBERS			FEMALE	369 (25.03%)	
DECEASED	4	CLICK HERE FOR HEALTH	FAMILY UNIT MEMBERS		162
CLUB CANCELLED 0 OTHER 103		ASSESSMENT DATA	HEAD OF HOUSEHOLD		
OTHER TOTAL	103		NON-HEAD OF HOUSEHOLD		